









## **Model Number**

#### RL61-8-4000-Z/92/136

Diffuse mode sensor with 4-pin, M12 x 1 connector

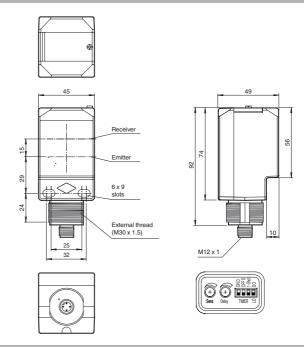
### **Features**

- Cost-optimized series for standard tasks in a special design
- · Compact design
- Wide range of mounting options thanks to cubic housing design with M30 thread
- 360° high visibility LEDs
- Programmable ON-delay, OFF-delay, and One-shot timers
- 4-in-1 output (push-pull)

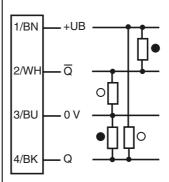
# **Product information**

The Series 61 sensor family is a comprehensive product line, offering five sensing modes. Each sensor is equipped with four LEDs that are highly visible from all directions, indicating Power-On, target presence and marginal excess gain. The widely recognized, polycarbonate housing provides a IP67 protection degree rating. Color-coded labels are clearly printed on the housing to easily identify the sensing mode. DC models offer a 4-in-1 output while AC/DC models have a SPDT relay output rated to 3 A. All versions come standard with an integral multifunction timer, sensitivity adjustment and Light-ON/Dark-ON switch. Series 61 sensors are cross-talk protected and have a high degree of resistance to ambient lighting. Each sensor can be mounted via front and rear slots, rear dovetail guide or M30 x 1.5 mounting base. Additionally, cabled sensor models provide 1/2" - 14 NPT internal threads for use with flexible conduit.

## **Dimensions**



# **Electrical connection**

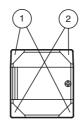


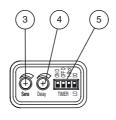
- O = Light on
- = Dark on

# **Pinout**



# Indicators/operating means





1	Operating display	green
2	Signal display	yellow
3	Sensing range adjuster	
4	Time adjuster	
5	DIP-switches	

Pepperl+Fuchs Group www.pepperl-fuchs.com

#### **Technical data** General specifications 0 ... 4000 mm adjustable Detection range Adjustment range 270 ... 4000 mm standard white 200 mm x 200 mm Reference target Light source modulated infrared light, 850 nm Light type Diameter of the light spot approx. 45 mm at a distance of 4000 mm Angle of divergence 0.7 Ambient light limit 5000 Lux; according EN 60947-5-2 Indicators/operating means Operating display 2 LEDs green Function display 2 LEDs yellow ON: object inside the sensing range OFF: object outside the sensing range Controls Light/Dark switch Controls Detection range adjuster Controls Time adjuster ( 0 ... 50 ms ) **Electrical specifications** Operating voltage $U_{\mathsf{B}}$ 10 ... 30 V DC Ripple 10 % No-load supply current $I_0$ < 35 mA Protection class II, rated voltage ≤ 250 V AC with pollution degree 1-2 according to IEC 60664-1 Output circuit basis insulation of input circuit according to EN 50178, rated insulation voltage 240 V AC Output Switching type light/dark on, switchable Signal output 2 push-pull (4 in 1) outputs, short-circuit protected, reverse polarity protected max. 30 V DC Switching voltage Switching current max. 100 mA ≤ 2.5 V Voltage drop Switching frequency 500 Hz Response time ≤ 1 ms Timer function DIP-switch for selection of operating modes

# **Ambient conditions**

-40 ... 55 °C (-40 ... 131 °F) Ambient temperature -40 ... 70 °C (-40 ... 158 °F) Storage temperature

# **Mechanical specifications**

Protection degree

Connection connector M12 x 1, 4-pin

Material

PC (Polycarbonate) Housing Optical face **PMMA** 

120 g Mass

# Compliance with standards and directi-

ves

Standard conformity

EN 60947-5-2:2007 Product standard

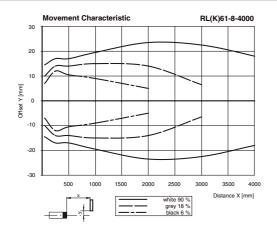
IEC 60947-5-2:2007

# Approvals and certificates

cUI us UL approval

CCC approval Products with a maximum operating voltage of ≤36 V do not bear a CCC marking because they do not require approval.

# **Curves/Diagrams**



#### **Accessories**

## MPZB01

Mounting bracket with vertical slots

#### MPZB02

Mounting bracket with circular slots

#### MPZB06

Ball and Swivel Mounting Bracket

#### MPZB07

Ball and Swivel Vertical Mounting Plate

# V1-G-2M-PUR

Cable socket, M12, 4-pin, PUR cable

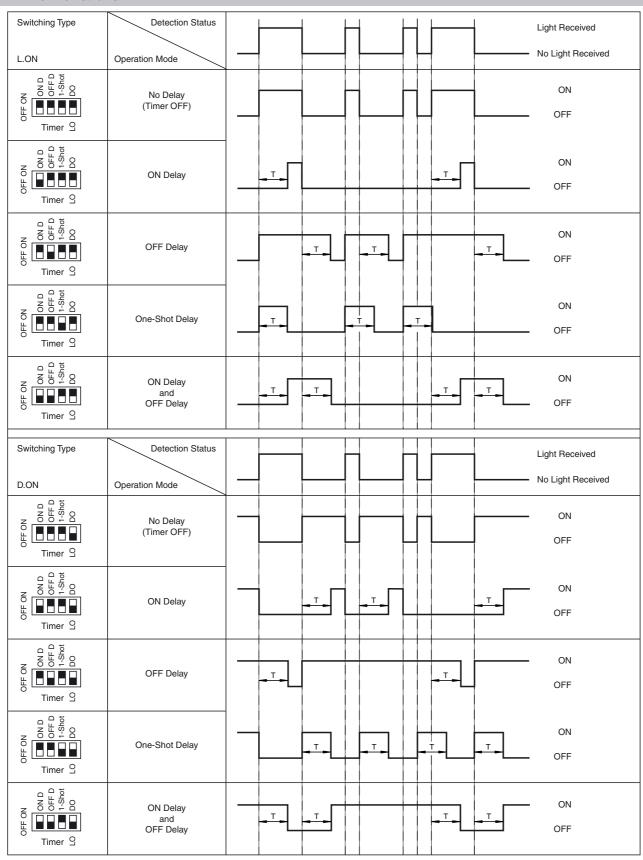
#### V1-W-2M-PUR

Cable socket, M12, 4-pin, PUR cable

Other suitable accessories can be found at www.pepperl-fuchs.com

fa-info@sg.pepperl-fuchs.com

## **Timer Functions**



DIP-Switch position -

Time (T) is adjustable from 0 to 50 ms

**PEPPERL+FUCHS** 

#### Adjustment Instructions

#### Intended use:

The diffuse mode sensor contains the emitter and receiver in a single housing. The light from transmitter is reflected back from the target object and is evaluated by the receiver. The sensing range depends on the object color and finish. With dark or very small objects, the sensing range is reduced.

#### **Mounting instructions:**

The sensor can be mounted using the through-holes or with a mounting bracket (not included with delivery).

The base surface must be flat to avoid distorting the sensor housing during mounting. It is advisable to secure the bolts and screws with washers so that the sensor does not become misaligned.

# **Adjustment Instructions:**

Adjust the sensor on the background. If the yellow LED illuminates, reduce the sensing range using the potentiometer until the yellow LED turns off.

## **Object detection:**

Move the target into the light beam. Position the light spot on the object. If the object is detected, the yellow LED lights up. If it does not light up, further adjust the sensing range with the potentiometer until the yellow LED lights up.

We recommend that you clean the optical interfaces and check all connections at regular intervals.

Pepperl+Fuchs Group

www.pepperl-fuchs.com

Copyright Pepperl+Fuchs

Singapore: +65 6779 9091

fa-info@sg.pepperl-fuchs.com